Platea Pro

Design Jean-Michel iGuzzini Wilmotte

Last information update: April 2024

Product configuration: P826

P826: Platea Pro



Product code P826: Platea Pro

Technical description


Outdoor luminaire with a Wall Washer optic, designed to use LED lamps. Made up of an optical assembly with a base and an aluminium alloy frame. The painting stage consists of a primer and a liquid acrylic paint, cured at 150 °C, with a high level of weather and UV ray resistance. With a 5 mm thick colourless transparent tempered sodium-calcium glass cover. The product can be tilted by +5°/-90° around the vertical plane with a 10° step graduated gauge and fitted with mechanical blocks that guarantee stable aiming of the beam of light. Horizontal aiming is performed using the slots in the base, which allow an ±30° adjustment. High visual comfort. Polymer optic lenses offering high yield and even light distribution. Complete with circuit fitted with Neutral White monochrome power LEDs. Extractable control gear connected with quick-coupling connectors. 220-240V ac 50/60Hz DALI electronic ballast. Replaceable control gear. All the screws used are made of A2 stainless steel.

Installation

The luminaire can be installed at ground level or on walls using the standard base.

 Colour
 Weight (Kg)

 White (01) | Black (04) | Grey (15) | Rust Brown (F5)
 8.55



wall arm|wall surface|ground anchored

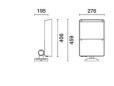
Wiring

Luminaire ready for pass-through wiring. Product perfect watertightness at the power cable entry point is guaranteed by 2 nickel-plated brass M24x1.5 cable clamps, suitable for cables with a max external 16mm ø (1.5mm² cross section). Push in terminal board.

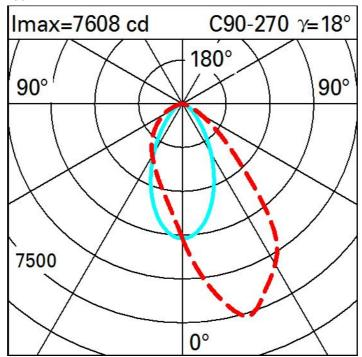
Notes

Available accessories include: a refractor for elliptical light flow distribution, diffusing glass, visor, directional flaps, protective grille .

Technical data			
Im system:	7060	Life Time LED 2:	76,000h - L80 - B10 (Ta 40°C)
W system:	82.7	Lamp code:	LED
Im source:	10700	Number of lamps for optical	1
W source:	76	assembly:	
Luminous efficiency (lm/W,	85.4	ZVEI Code:	LED
real value):		Number of optical assemblies:	1
Im in emergency mode:	-		
Total light flux at or above an angle of 90° [Lm]:	0	Intervallo temperatura ambiente:	from -30°C to 50°C.
Light Output Ratio (L.O.R.) [%]:	66	Power factor:	See installation instructions
		Inrush current:	70 A / - μs
CRI (minimum):	80	Maximum number of	
Colour temperature [K]:	4000	luminaires of this type per miniature circuit breaker:	B10A: 6 luminaires B16A: 11 luminaires
MacAdam Step:	3		
Life Time LED 1:	100,000h - L80 - B10 (Ta 25°C)		C10A: 11 luminaires C16A: 18 luminaires
		Minimum dimming %:	10
		Overvoltage protection:	10kV Common mode & 6kV Differential mode
		Control:	DALI-2







Illuminances

