Design Artec Studio

iGuzzini

Last information update: February 2025

### Product configuration: QX32

QX32: Palco linear surface 2 x Ø51 - flood - remote driver



### Product code

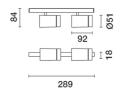
QX32: Palco linear surface 2 x Ø51 - flood - remote driver

### Technical description

Linear luminaire for surface installation with 2 miniaturised adjustable spotlights. Spotlight bodies with a die-cast aluminium dissipation system - cast zamak rotation units - shaped steel fixing plate - extruded aluminium linear surface structure with mechanical coupling system - thermoplastic side end caps. The spotlight swivel joints allow the spotlight to be rotated by 360° and tilted by 90°. The set back position of the optic units guarantees a high level of visual comfort with thermoplastic high definition lenses. Ballast not included, available with separate code.

#### Installation

Installation surface plate fastening - structure attached using a mechanical locking mechanism - insertion of side end caps. This specific locking system can be installed next to linear versions so as to create a continuous external line.



Colour White (01) | Black (04)

### Weight (Kg)

0.67

# Mounting

wall surface|ceiling surface

# Wiring

Output cables for connecting to power supply line.

### Notes

Technical and anti-glare accessories available.

Complies with EN60598-1 and pertinent regulations













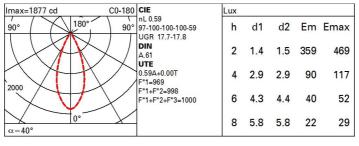




### Technical data

Im system:	1841	CRI (minimum):	90
W system:	30	Colour temperature [K]:	4000
Im source:	1560	MacAdam Step:	2
W source:	15	Life Time LED 1:	> 50,000h - L90 - B10 (Ta 25°C)
Luminous efficiency (lm/W,	61.4	Lamp code:	LED
real value):		Number of lamps for optical	1
Im in emergency mode:	-	assembly:	
Total light flux at or above	0	ZVEI Code:	LED
an angle of 90° [Lm]:		Number of optical	2
Light Output Ratio (L.O.R.)	59	assemblies:	
[%]:		LED current [mA]:	400
Beam angle [°]:	40° / 41°		


### Polar



# **Utilisation factors**

R	77	75	73	71	55	53	33	00	DRR
K0.8	53	50	48	46	49	47	47	45	76
1.0	55	52	50	49	52	50	50	48	81
1.5	58	56	54	53	55	54	53	52	87
2.0	60	58	57	56	58	57	56	54	92
2.5	61	60	59	58	59	58	58	56	95
3.0	62	61	60	60	60	59	59	57	97
4.0	62	62	62	61	61	61	60	58	99
5.0	63	62	62	62	61	61	60	59	100

### Luminance curve limit



Corre	ected UC	R value	s (at 156)	Im bar	e lamp lu	ım inous	flux)				
Rifle	ct.:										
ceil/cav		0.70	0.70	0.50	0.50	0.30	0.70	0.70	0.50	0.50	0.30
walls work pl. Room dim x y		0.50	0.30	0.50 0.20	0.30 0.20	0.30	0.50 0.20	0.30	0.50 0.20	0.30	0.30
								0.20			
		viewed crosswise					viewed endwise				
	ЗН	18.1	18.6	18.4	18.9	19.2	18.3	18.8	18.6	19.1	19.
	4H	18.0	18.5	18.3	8.8	19.1	18.2	18.7	18.5	19.0	19.
	бН	17.9	18.4	18.3	18.7	19.1	18.1	18.6	18.5	18.9	19.
	HS	17.9	18.4	18.3	18.7	19.0	18.1	18.5	18.4	18.9	19.
	12H	17.9	18.3	18.2	18.6	19.0	18.0	18.5	18.4	18.8	19.
4H	2H	18.0	18.6	18.4	18.9	19.2	18.2	18.7	18.5	19.0	19.
	ЗН	17.9	18.3	18.3	18.7	19.0	18.0	18.5	18.4	18.8	19.
	4H	17.8	18.2	18.2	18.6	18.9	18.0	18.4	18.4	18.7	19.
	бН	17.7	18.1	18.1	18.4	18.9	17.9	18.2	18.3	18.6	19.
	HS	17.7	18.0	18.1	18.4	18.8	17.8	18.1	18.3	18.6	19.
	12H	17.6	17.9	18.1	18.3	18.8	17.8	18.1	18.2	18.5	18.
вн	4H	17.7	18.0	18.1	18.4	18.8	17.8	18.1	18.3	18.6	19.
	бН	17.6	17.8	18.0	18.3	18.7	17.7	18.0	18.2	18.4	18.
	HS	17.5	17.7	18.0	18.2	18.7	17.7	17.9	18.2	18.4	18.
	12H	17.5	17.7	18.0	18.1	18.7	17.6	17.8	18.1	18.3	18.
12H	4H	17.6	17.9	18.1	18.3	18.8	17.8	18.1	18.2	18.5	18.
	6H	17.5	17.7	18.0	18.2	18.7	17.7	17.9	18.2	18.4	18.
	HS	17.5	17.7	18.0	18.1	18.7	17.6	17.8	18.1	18.3	18.
Varia	tions wi	th the ob	oserverp	osition	at spacin	g:					
S =	1.0H	4.9 / -7.9					4.9 / -8.1				
	1.5H	7.7 / -11.8					7.6 / -12.3				

QX32\_EN 2 / 2