Design Artec Studio

iGuzzini

Last information update: May 2024

Product configuration: QC64

QC64: Palco linear surface 2 x Ø51 - flood - integrated driver



Product code


QC64: Palco linear surface 2 x Ø51 - flood - integrated driver Attention! Code no longer in production

Technical description

Linear luminaire for surface installation with 2 miniaturised adjustable spotlights. Spotlight bodies with a die-cast aluminium dissipation system - cast zamak rotation units - shaped steel fixing plate - extruded aluminium surface cover module with mechanical coupling system - thermoplastic side end caps. The swivel joints allow the spotlight to be rotated by 360° and tilted by 90°. The set back position of the optic units guarantees a high level of visual comfort with thermoplastic high definition lenses. Ballast located inside cover module.

Installation

Installation surface plate fastening - structure attached using a mechanical locking mechanism - insertion of side end caps. This specific locking system can be installed next to linear versions so as to create a continuous external line.



Colour White (01) | Black (04)

Weight (Kg)

1.11

Mounting

wall surface|ceiling surface

Wiring

Quick-coupling connection on integrated driver terminals.

Notes

Technical and anti-glare accessories available.

Complies with EN60598-1 and pertinent regulations



IP40









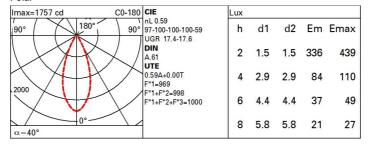




Technical data

Im system:	1723	CRI (minimum):	90		
W system:	37.7	Colour temperature [K]:	3000		
Im source:	1460	MacAdam Step:	2		
W source:	15	Life Time LED 1:	> 50,000h - L90 - B10 (Ta 25°C)		
Luminous efficiency (lm/W,	45.7	Lamp code:	LED		
real value):		Number of lamps for optical	1		
Im in emergency mode:	-	assembly:			
Total light flux at or above		ZVEI Code:	LED		
an angle of 90° [Lm]:		Number of optical	2		
Light Output Ratio (L.O.R.) [%]:	59	assemblies:			
Beam angle [°]:	40° / 41°				


Polar



Utilisation factors

R	77	75	73	71	55	53	33	00	DRR
K0.8	53	50	48	46	49	47	47	45	76
1.0	55	52	50	49	52	50	50	48	81
1.5	58	56	54	53	55	54	53	52	87
2.0	60	58	57	56	58	57	56	54	92
2.5	61	60	59	58	59	58	58	56	95
3.0	62	61	60	60	60	59	59	57	97
4.0	62	62	62	61	61	61	60	58	99
5.0	63	62	62	62	61	61	60	59	100

Luminance curve limit



Corre	ected UC	R value	s (at 146)	0 lm bar	e lamp lu	ım ino us	flux)				
Rifle	ct.:										
ceil/cav walls work pl. Room dim		0.70	0.70	0.50	0.50	0.30	0.70	0.70	0.50	0.50	0.30
		0.50	0.30	0.50 0.20	0.30	0.30 0.20	0.50 0.20	0.30	0.50 0.20	0.30	0.30
											0.20
		viewed					viewed				
х у		crosswise					endwise				
2H	2H	18.0	18.6	18.3	18.8	19.1	18.1	18.8	18.4	19.0	19.
	ЗН	17.8	18.4	18.2	18.7	19.0	18.0	18.6	18.3	18.9	19
	4H	17.8	18.3	18.1	18.6	18.9	18.0	18.5	18.3	18.8	19.
	6H	17.7	18.2	18.0	18.5	18.8	17.9	18.4	18.2	18.7	19.
	HS	17.7	18.1	18.0	18.5	18.8	17.8	18.3	18.2	18.6	19.
	12H	17.6	18.1	18.0	18.4	18.8	17.8	18.3	18.2	18.6	18.
4H	2H	17.8	18.3	18.1	18.6	18.9	17.9	18.5	18.3	18.8	19
	ЗН	17.7	18.1	18.0	18.4	18.8	17.8	18.3	18.2	18.6	19
	4H	17.6	18.0	18.0	18.3	18.7	17.7	18.1	18.1	18.5	18.
	6H	17.5	17.8	17.9	18.2	18.6	17.6	18.0	18.1	18.4	18.
	HS	17.4	17.7	17.9	18.2	18.6	17.6	17.9	18.0	18.3	18
	12H	17.4	17.7	17.8	18.1	18.6	17.5	17.8	18.0	18.3	18.
8H	4H	17.4	17.7	17.9	18.2	18.6	17.6	17.9	18.0	18.3	18
	6H	17.3	17.6	17.8	18.0	18.5	17.5	17.8	18.0	18.2	18
	HS	17.3	17.5	17.8	18.0	18.5	17.4	17.7	17.9	18.1	18
	12H	17.2	17.4	17.7	17.9	18.4	17.4	17.6	17.9	18.1	18
12H	4H	17.4	17.7	17.8	18.1	18.6	17.5	17.8	18.0	18.3	18
E104	6H	17.3	17.5	17.8	18.0	18.5	17.4	17.7	17.9	18.1	18.
	HS	17.2	17.4	17.7	17.9	18.4	17.4	17.6	17.9	18.1	18.
Varia	tions wi	th the ob	serverp	osition	at spacin	g:	100				
S =	1.0H	4.9 / -7.9					4.9 / -8.1				
	1.5H	7.7 / -11.8					7.6 / -12.3				
	2.0H	9.7 / -20.3					9.6 / -20.5				