Design iGuzzini

iGuzzini

Last information update: March 2025

CRI97- high colour rendering and 3500K tone.

OptiBeam Lens optical system with Flood optic.

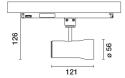
Dimmable electronic DALI-2 power supply integrated in adapter.

Product configuration: 032A.01

032A.01: SIPARIO Ø56 spotlight - DALI - Flood - OBLens - - 15W 987.5lm - 3500K - CRI 97 - White

032A.01: SIPARIO Ø56 spotlight - DALI - Flood - OBLens - - 15W 987.5lm - 3500K - CRI 97 - White

one can be used simultaneously. All internal accessories rotate 360° about the spotlight longitudinal axis.



Installation Mains voltage track.

Product code

Technical description



Ø56 adjustable spotlight with adapter for installation on an electrified track. LED lamp with C.O.B. (Chip on board) technology, -

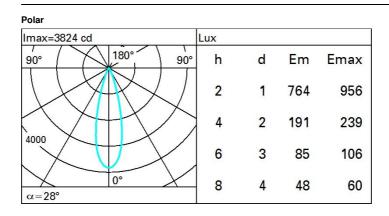
Die-cast aluminium body with thermoplastic rear cap and front ring (Mass-Balance). The product can be rotated by 360° around the vertical axis with a mechanical lock and tilted by 90° relative to the horizontal plane. Passive heat dissipation.

Spotlight with Push&Go system designed to facilitate and safely accelerate the connection between product and optic accessory. Mechanically disconnecting the accessory allows it to be disengaged but not dropped. Three internal accessories and one external

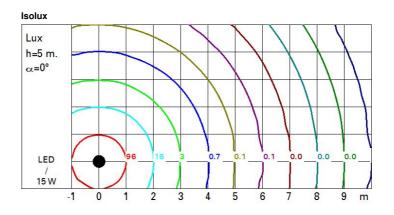
Technical data					
Im system:	988	MacAdam Step:	2		
W system:	15	Life Time LED 1:	> 50,000h - L90 - B10 (Ta 25°C)		
Im source:	1250	Lamp code:	LED		
W source:	13	Number of lamps for optical	1		
Luminous efficiency (Im/W,	65.8	assembly:			
real value):		ZVEI Code:	LED		
Im in emergency mode:	-	Number of optical	1		
Total light flux at or above	0	assemblies:			
an angle of 90° [Lm]:		Power factor:	See installation instructions		
Light Output Ratio (L.O.R.)	79	Inrush current:	5 A / 50 μs		
[%]:		Maximum number of			
Beam angle [°]:	28°	luminaires of this type per	B10A: 31 luminaires		
CRI (minimum):	97	miniature circuit breaker:	B16A: 50 luminaires		
Colour temperature [K]:	3500		C10A: 52 luminaires		
			C16A: 85 luminaires		
		Overvoltage protection:	4kV Common mode & 2kV Differential mode		

Control:

DALI-2



032A_EN 1 / 2



UGR diagram

Rifle	et co										
ceil/cav walls work pl.		0.70	0.70	0.50	0.50	0.30	0.70	0.70	0.50	0.50	0.30
		0.50	0.30	0.50	0.30	0.30	0.50	0.30	0.50	0.30	0.30
x	У	crosswise					endwise				
2H	2H	11.8	13.9	12.2	14.2	14.5	11.8	13.9	12.2	14.2	14.5
	ЗН	11.7	13.3	12.1	13.6	14.0	11.7	13.3	12.1	13.6	14.0
	4H	11.7	13.0	12.0	13.3	13.7	11.7	13.0	12.0	13.3	13.7
	6H	11.6	12.7	12.0	13.0	13.4	11.6	12.7	12.0	13.0	13.4
	BH	11.6	12.6	12.0	12.9	13.3	11.6	12.6	12.0	12.9	13.3
	12H	11.5	12.5	11.9	12.9	13.3	11.5	12.5	11.9	12.9	13.3
4H	2H	11.7	13.0	12.0	13.3	13.7	11.7	13.0	12.0	13.3	13.7
	ЗH	11.6	12.6	12.0	12.9	13.3	11.5	12.6	12.0	12.9	13.3
	4H	11.4	12.4	11.9	12.8	13.2	11.4	12.4	11.9	12.8	13.2
	6H	11.1	12.7	11.6	13.1	13.6	11.1	12.7	11.6	13.1	13.0
	HS	11.0	12.8	11.4	13.2	13.7	11.0	12.8	11.5	13.2	13.7
	12H	10.8	12.7	11.3	13.2	13.7	10.8	12.7	11.4	13.2	13.7
вн	4H	11.0	12.8	11.5	13.2	13.7	11.0	12.8	11.4	13.2	13.7
	6H	10.8	12.6	11.3	13.1	13.6	10.8	12.6	11.3	13.1	13.0
	BH	10.8	12.4	11.3	12.9	13.4	10.8	12.4	11.3	12.9	13.4
	12H	10.9	12.0	11.4	12.5	13.0	10.9	12.0	11.4	12.5	13.0
12H	4H	10.8	12.7	11.4	13.2	13.7	10.8	12.7	11.3	13.2	13.7
	6H	10.8	12.4	11.3	12.9	13.4	10.8	12.4	11.3	12.9	13.4
	8H	10.9	12.0	11.4	12.5	13.0	10.9	12.0	11.4	12.5	13.0
Varia	tions wi	th the ot	oserver p	osition a	at spacin	ig:					
S =	1.0H	5.2 / -8.9					5.2 / -8.9				
	1.5H	8.0 / -11.4				8.0 / -11.4					